

### **About the Author**



### Frederic Patenaude

Frederic Patenaude has been working in the natural health movement for over 8 years, and has over 10 years of experience in the field of nutrition, health and personal development. He is the author of several books and his

articles are read by tens of thousands of people every week, in various online newsletters.

Frederic also wrote and published the book *The Raw Secrets: the Raw Food Diet in the Real World*, which is widely recognized as one of the best and most practical, down-to-earth books on the subject.

He also created several recipe books, over a dozen courses and information products, and hundreds of articles that have been published online and offline.

Frederic spends his time between his home country of Canada and Costa Rica.

# Other books & courses from or published by Frederic

How To Make A Living In The Natural Health Movement

Raw Health Starter Kit

Perfect Health Program

How to Learn Any Language in a Flash

For a complete list, go to: <a href="https://www.FredericPatenaude.com">www.FredericPatenaude.com</a>

You can receive your free subscription to Fred's outrageous health and wellness tips, as well as Fred's e-mail tips on making a living doing what you love, by going to <a href="https://www.FredericPatenaude.com">www.FredericPatenaude.com</a>

# Important NOTICE: It is illegal to reprint, sell or distribute this publication!

You Also MAY NOT Give Away, Sell or Distribute the Content of this E-Book

Unless you obtained this e-book from

http://www.FredericPatenaude.com, or another website AUTHORIZED by Frederic Patenaude, you have a pirated copy.

Please help stop this crime by reporting the offence to: <a href="mailto:frederic@fredericpatenaude.com">frederic@fredericpatenaude.com</a>

Frederic Patenaude © 2007 — ALL RIGHTS RESERVED. No part of this publication may be reproduced or transmitted in any form whatsoever, electronic, or mechanical, including photocopying, recording, or by any informational storage or retrieval system without express written, dated and signed permission from the author.

### Published by:

### Frederic Patenaude

6595 St-Hubert, CP 59053 Montreal (Quebec) H2S 3P5, Canada www.fredericpatenaude.com

# Your Health is Your Responsibility IMPORTANT DISCLAIMER

None of the recommendations or information contained in this publication should be considered medical or dental advice. The publisher and distributors of this e-book recommend that you consult a physician before making any dietary change or before implementing a new exercise program. While every attempt has been made to verify the information provided in this e-book, neither the author nor his affiliates/partners assume any responsibility for errors, inaccuracies or omissions. The responsibility for any consequences resulting from any suggestion or procedure described hereafter does not lie with the author, publisher or distributors of this book.

# Special Offer!

### Save 20% on our most popular products

If you'd like to order some of our most popular products, use the discount link below and SAVE 20% (This offer is only valid for the first 100 purchases of this eBook)

### Some Products Available:

- 21 Best Detox Diets NEW! Learn how to reap the powerful benefits of including a cleanse in your health routine with the 21 best detox programs
- Raw Health Starter Kit —Over \$500 worth of products bundled into one, low-priced starter
  kit. You can get started on the raw-food diet and learn how to use it for boundless energy,
  detox, rejuvenation, or achieving your ideal weight.
- **Perfect Health Program** A complete home-study course on achieving radian health, happiness and peak performance.
- Raw Health Compilation The biggest "raw-food" book ever. Features over 500 pages of unique articles, recipes, tips, questions and answers and more (magazine format!).
- How to Heal and Prevent Dental Disasters in 21 Days or Less Put an end to tooth
  pain, bleeding gums, gingivitis and decay. This information can save you thousands of dollars
  and lots of unnecessary pain.
- **Toothsoap** Best selling item! This dental product has helped many with bad-gums, cavities, periodontal disease, and more.

### **SAVE MONEY!**

Special Offer Limited to the First 100 Orders. Discount will be applied upon checkout. You have to click on the link below (or copy and paste in your browser).

Act fast — This discount coupon will be removed soon.

https://www.mcssl.com/app/adtrack.asp?Merchan tID=53447&AdID=304566

# The Recipes

From the Kitchen of Frederic Patenaude	
Mango Dressing	. 7
Avocado Dressing	. 7
Blueberry Dressing	. 7
Tahini Dressing	
Great Ranch Dressing	
Strawberry Dressing	
Avocado Nectar Dressing	
Avocado Kelp Dressing	
In a "Pickle" Salad Dressing	
Berry Tahini Dressing	
Creamy Kelp Dressing	
Fred's Fancy Dressing	
Hemp Seed Dressing	
Creamy Green Dressing	12
Walnut Dressing	13
Gotta Love Me Dressing	13
Isle of You Dressing	13
"Try It, You'll Like It" Dressing	14
Red Pepper Dressing	14
Tomato-Grapefruit Dressing	14
Nutty Dressing	15
From the Kitchen of our Guest Contributors	
Tomato Basil Dressing	
Mintalantro Dressing	
bRAWccoli Dressing	
Norm's Avocado Dill Dressing	
Alpha Beta Dressing	
Miso Yummy	
<b>3</b>	19
Sesame Cumin Dressing	
Ginger Oriental Dressing	
Creamy Bell Pepper Dressing	
Diabolo Dressing	
Sweet Basil Dressing	22

# **Healthy Salad Dressings**

Nut-in' Like It Salad Dressing	23
Big Tomato Salad Dressing	23
Summer Glaze	24
Fruity Delight	24
Cucumber Dill	25
Red Island	25
Cilantro Dressing	26
Lars´ Swedish Apple & Walnut Dressing	26
Fresh Fig Fantazmo	27
Avo-Mango Delight	27
Tahini Genie	28
Wafu Salad Dressing	. 28
Vancouver Island Dressing	29
Orient Express	30
French Dressing	30
Montana Almond/Ginger Dressing	31
Angel Dressing	31
Vinaigrette Dressing	32
Ginger Dressing	33
Raspberry Dressing	33
Shannon's Caesar	34
Erika's Tahini/Orange Dressing	34
Tasty Tofu Salad Dressing(s)	35
Tomato and Avocado Dressing	36
Beet Salad Dressing	36
Sunflower Sour Cream Dressing	37
Sunflower Seed Dressing	37
Creamy Dressing	38
Fresh Basil Dressing	38
Tahini Lemon Dressing	39
Skinny Mint Dressing	39
Avocado Basil Dressing	
Sun-Dried Tomato Sunflower Dressing	40
Ranch Dressing	41
Orange-Almond* Dressing	41
I Can't Believe It's Not Dressing	
Raspberry Vin-RAW-grette	

# Mango Dressing

From the kitchen of Frederic Patenaude

### INGREDIENTS:

- 2 cups tomato
- 2 cups mango
- 2 Tablespoons balsamic vinegar (can also be replaced by lime or lemon juice)
- 1/2 cup water

### **METHOD:**

Blend the dressing ingredients together until smooth.

# Avocado Dressing

From the kitchen of Frederic Patenaude

### **INGREDIENTS:**

- 1 pint (about 2 cups) cherry tomatoes (or 2 medium-sized
- tomatoes)
- 1/2 medium-sized avocado
- 1 Tablespoon balsamic vinegar
- 1 cup fresh dill, cilantro, or parsley

### **METHOD:**

Blend all ingredients together, in the order listed, until smooth.

# Blueberry Dressing

From the kitchen of Frederic Patenaude

### INGREDIENTS:

- 11/2 cups blueberries (you can use frozen)
- 2 dates, pitted
- 1 Tablespoons apple cider vinegar
- 1 Tablespoons lemon juice

### **METHOD:**

Blend all ingredients, and enjoy over your salad.

### Tahini Dressing

From the kitchen of Frederic Patenaude

### INGREDIENTS:

- 1 pint (about 2 cups) cherry tomatoes (or 2 medium-sized
- tomatoes)
- 1 cup blueberries (optional)
- 3 Tablespoons tahini (may be replaced by almond butter)
- 1 Tablespoon balsamic vinegar (or lemon juice)
- 1 cup fresh dill, cilantro, or parsley (or 1 Tablespoons dried dill)

### METHOD:

Blend all ingredients together until smooth.

# Great Ranch Dressing

From the kitchen of Frederic Patenaude

### **INGREDIENTS:**

- 1/2 cup tomatoes
- juice from ½ lime
- 2 T Tablespoons apple cider
- 1/2 large red pepper
- 1/3 cup fresh dill
- 1-2 stalks celery
- 2 Tablespoons almond butter
- 2 small dates

#### METHOD:

Blend all ingredients together until smooth. Serve as much mixed salad greens as you desire.



### Strawberry Dressing

From the kitchen of Frederic Patenaude

### INGREDIENTS:

- 1/3 cup strawberries
- 2 Tablespoons almond butter

### METHOD:

Blend strawberries with almond butter. You can use frozen strawberries, but make sure they have been thawed.

### Avocado Nectar Dressing

From the kitchen of Frederic Patenaude

### INGREDIENTS:

- 1 pint cherry tomatoes (or 2 medium tomatoes)
- 1 Tablespoon agave nectar (optional)
- 1 Tablespoon apple cider vinegar or lemon juice
- 1/2 cup fresh dill
- 1/2 avocado

### METHOD:

Blend tomatoes with agave nectar and vinegar; then, gradually add other ingredients. Blend until smooth. Add a little water, if necessary.

# Avocado Kelp Dressing

From the kitchen of Frederic Patenaude

### INGREDIENTS:

- 11/2 cups tomatoes
- 1 Tablespoon agave nectar
- 1½ Tablespoon flavored balsamic vinegar\*
- 1/2 medium avocado to 1 small avocado
- 1 Tablespoon kelp powder of granules
- **5-6** Chives

### METHOD:

Blend all ingredients.

\*May be replaced by regular balsamic vinegar lime juice. Flavored balsamic vinegar can be found in many health food store, it may be flavored by blackberries, cherries, or other fruits..

# In a Pickle" Salad Dressing

From the kitchen of Frederic Patenaude

### **INGREDIENTS:**

- 1 avocado
- Juice of 2 limes
- 1 green onion

### METHOD:

Toss salad ingredients in bowl. Blend dressing ingredients and pour onto salad.

# Berry Tahini Dressing

From the kitchen of Frederic Patenaude

### INGREDIENTS:

- 1/3 cup raspberries
- 1/3 cup blueberries
- 2-3 Tablespoons tahini
- 1 stalk celery

### METHOD:

Blend berries tahini, and push the mixture using a celery stalk. Eventually blend the celery stalk.

# Creamy Kelp Dressing

From the kitchen of Frederic Patenaude

### **INGREDIENTS:**

- 11/2 cups tomatoes
- 1 Tablespoon agave nectar
- 11/2 Tablespoons flavored balsamic vinegar\*
- 3 Tablespoons tahini or almond butter
- 1 Tablespoon kelp powder of granules
- **5-6** Chives

### **METHOD:**

Blend all ingredients.

\*May be replaced by regular balsamic vinegar lime juice. Flavored balsamic vinegar can be found in many health food store, it may be flavored by blackberries, cherries, or other fruits.

# Fred's Fancy Dressing

From the kitchen of Frederic Patenaude

### INGREDIENTS:

- 1 avocado
- 1 grapefruit
- 1 small cucumber
- 2 celery stalks

### **METHOD:**

Blend, dress a large bowl of your favorite salad greens.



### Hemp Seed Dressing

From the kitchen of Frederic Patenaude

### **INGREDIENTS:**

- 1½ cups tomatoes
- Juice of 1 orange
- 3 Tablespoons hemp seed nut butter\*
- 2 green onions
- 1-2 Tablespoons dulse flakes (optional)

### **METHOD:**

Blend all ingredients.

\*Made by Manitoba Harvest or other companies. May be replaced by other nut butters or 6 Tbs. whole hemp seeds (shelled).

# Creamy Green Dressing

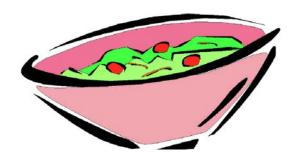
From the kitchen of Frederic Patenaude

### **INGREDIENTS:**

- 1/2 cups pistachios
- 2 stalks celery
- 1/2 lime, juiced
- 1 orange, juiced

### **METHOD:**

Blend all ingredients.



### Walnut Dressing

From the kitchen of Frederic Patenaude

### **INGREDIENTS:**

- ½ cups walnuts
- 2 stalks celery
- 1 1/2 2 oranges, juiced

### **METHOD:**

Blend all ingredients together and serve with your favorite salads or greens.

# Gotta Love Me Dressing

From the kitchen of Frederic Patenaude

### **INGREDIENTS:**

- 2 roma tomatoes
- Dill, to taste
- 1 teaspoon tahini
- 2 teaspoon lemon juice

### **METHOD:**

Blend all ingredients.

# Isle of You Dressing

From the kitchen of Frederic Patenaude

### **INGREDIENTS:**

- 2 tomatoes
- 2 teaspoon lemon juice

### METHOD:

Blend all ingredients.

# "Try It, You'll Like It" Dressing

From the kitchen of Frederic Patenaude

### INGREDIENTS:

- **1** pear
- 1 cup spinach
- lemon juice, to taste
- 2 Tablespoons walnuts

### **METHOD:**

Blend all ingredients together and serve with your favorite salads or greens.

### Red Pepper Dressing

From the kitchen of Frederic Patenaude

### **INGREDIENTS:**

- 1 red pepper
- 1 tomato
- 1/2 lemon or lime, juiced
- celery powder, kelp and/or dulse to taste

### METHOD:

Blend all ingredients until smooth.

# Tomato-Grapefruit Dressing

From the kitchen of Frederic Patenaude

### **INGREDIENTS:**

- 1 tomato
- 1/2 grapefruit

### **METHOD:**

Juice the grapefruit using a citrus press. Pour the grapefruit juice and the pulp into a blender, add the tomato and blend until smooth. Use on vegetable salads.

# Nutty Dressing

From the kitchen of Frederic Patenaude

### INGREDIENTS:

- 2 tablespoons pecans
- 2 tomatoes
- 1 rib celery
- · Celery powder, dulse or kelp to taste

### **METHOD:**

Blend all the ingredients together until smooth.

### Tomato Basil Dressing

From the kitchen of Yvonne L. Fish

### INGREDIENTS:

- 1 pound of ripe plum tomatoes chopped
- 2 garlic cloves crushed
- 1/2 cup basil leaves
- 1/4 teaspoon of sea salt
- 1 Tablespoon extra virgin olive oil

#### METHOD:

In a bowl, put 1 Tablespoon of extra virgin olive oil and then add the chopped tomatoes and crushed garlic. Tear the 1/2 cup of basil and add to the bowl. Sprinkle the sea salt on top. Let this sit out on the counter or table for at least 3 hours. The sea salt will start to break down the juices of the tomatoes as it marinates. The longer it marinates the better.

Transfer all into a food processor and blend. You will be left with a nice tomato basil dressing to go over any salad you can think of. Especially nice over a salad of shredded zucchini, mushrooms, and onion.

# Mintalantro Dressing

From the kitchen of Trudy Born

### INGREDIENTS:

- 1 cup (250 ml) fresh mint leaves, washed and lightly packed
- ½ cup (125 ml) fresh cilantro leaves, washed and lightly packed
- 1/3 cup (75 ml) fresh chives, washed and chopped
- 1-2 whole sun-dried tomato, chopped
- 3 tablespoons (45 ml) water
- 2 tablespoons (30 ml) fresh squeezed lime or lemon juice

### **METHOD:**

Combine all the ingredients in a blender or food processor and puree. Add water and juice as necessary to make the desired consistency. This dressing can be made ahead and will keep for 1 day if refrigerated in an air tight container. Yield is about 1 cup (250 ml).

# BRAWccoli Dressing

From the kitchen of Linda Wooliever www.rawvermont.com

### **INGREDIENTS:**

- 1 cup broccoli, washed & chopped
- 1 whole avocado, peeled and pitted
- 2-3 cups water (start with less & add more if you need to)
- 1 Tablespoon raw agave (or honey)
- 1 clove garlic
- 3 Tablespoon olive oil
- 1 Tablespoon hot pepper sesame oil
- 1 very small onion or 1 shallot, peeled
- 1 teaspoon Celtic sea salt
- 1 medium lemon, peeled & de-seeded (can substitute with 2 Tablespoons apple cider)
- 1 teaspoon cumin
- 1/8 1/4 teaspoon cayenne (to taste)

### **METHOD:**

Throw everything into a high-speed blender, like the VitaMix, and blend for 30-40 seconds. Adjust the water, lemon and cayenne to taste. For an even creamier dressing, add another avocado (you'll need more water as this will get thick!). Serve this on a crispy, crunchy bed of lettuce, like romaine. Add some endive, lots of red roma tomatoes, sungold tomatoes, crunchy carrot strands made in the saladacco and chunks of jicama! This dressing is a beautiful green color!

# Norm's Avocado Dill Dressing

From the kitchen of Linda & Adam Whitlock


### **INGREDIENTS:**

- 1 whole avocado
- **fresh juice** from 2 oranges (Valencia oranges work well for this)
- 1/8 cup fresh chopped dill (or fresh aromatic herb of your choice, i.e. cilantro, basil)

### **METHOD:**

Mix avocado and orange juice in blender or mini food processor. Add dill and pulse to blend. Please use all organic ingredients if possible. Yields 1 cup.

For the Norm's Pear-Dill Dressing Version: Substitute 1 pear for the avocado.



### Alpha Beta Dressing

From the kitchen of Linda Wooliever www.rawvermont.com

This dressing got its name because I strongly feel that eating lots of raw & living foods puts our brains in a more "alpha" state. The "beta" part of the name is because of its gorgeous orange color, the color of saffron. This dressing tastes fresh and delicious. Try it on purple cabbage for an incredible color and taste experience. I love this dressing!


### INGREDIENTS:

- **1-2** roma tomatoes, washed
- 1 large orange pepper, washed & chopped
- 3 large carrots, washed & chopped
- 1 large yellow or vidalia onion, peeled & quartered
- 1 large lemon, peeled and de-seeded
- 2/3 cup hemp oil
- 1 teaspoon celtic sea salt
- 1/4 1/2 teaspoon cayenne pepper
- 1 generous Tablespoon raw agave (or raw honey)

### **METHOD:**

Throw everything into a high-powered blender, like the VitaMix, and blend for 30 seconds. Makes 5 cups of gorgeous dressing.

For the Alpha Disco Psycho Beta Version: Add a few dashes of hot pepper sesame oil! Totally changes the flavor. Both versions are RAWsome!



### Miso Yummy

From the kitchen of Mika Gilmer

### **INGREDIENTS:**

- 2 vine tomatoes (or your favorite... heirloms are great!)
- **1tablespoon** miso red (usually makes up for salty taste)
- 1tablespoon kelp granules
- 1 teaspoon lemon
- 1 clove of garlic
- handful of cilantro or to taste
- sesame seeds (optional)

### **METHOD:**

Blend all ingredients in a blender until creamy. It had a beautiful pinkish hue with specks of green from the cilantro. Great in a separate dish at a party!

### Linda's Pear-Dill Dressing

From the kitchen of Linda & Adam Whitlock

### INGREDIENTS:

- 1 large pear, core removed, chopped
- 1 medium to large carrot, chopped
- 1/4 cup chopped red bell pepper
- 1/3 cup chopped onion
- 2 tablespoons raw, organize apple cider vinegar
- 1/4 teaspoon Celtic or Himalayan salt
- dash of fresh black pepper
- 2-3 tablespoons water

### METHOD:

Blend all ingredients in a high-speed blender. This will be very thick and may not toss well with a large salad, but it is delightful spooned onto individual salads. Please use all organic ingredients if possible. Yields 1 ½ - 2 cups.

### Sesame Cumin Dressing

From the kitchen of Catherine Parker cathyparker.wordpress.com

### INGREDIENTS:

- 1 cup sesame seeds, soaked for a few hours or overnight
- 1 teaspoon cumin powder (or more to taste)
- 2 cloves garlic
- 1 cup water
- 1 cup coriander leaves
- 1 lemon, juiced
- 1/4 cup flaxseed oil (or hemp or olive oil)
- 1 teaspoon Himalayan or celtic sea salt (optional)

### **METHOD:**

Blend well and serve over a green salad. Will keep for about a week in a screw-top jar.

# Ginger Oriental Dressing

From the kitchen of Vanessa Morenings

### **INGREDIENTS**:

- 2 teaspoon freshly grated ginger root
- 1 to 2 cloves fresh garlic minced
- 4 Tablespoons Braggs Liquid Aminos or Soy Sauce
- 4 Tablespoons Water
- 4 teaspoons orange juice
- 2 teaspoons white vinegar

### METHOD:

Blend all ingredients.

# Country Vegetable Salad Dressing

From the kitchen of Krista Peterson www.trueradianthealth.com

### **INGREDIENTS:**

- 1/4 cup apple cider vinegar
- 2 tablespoons raw honey
- 2 teaspoons celtic sea salt
- 1 cucumber
- 1 red pepper
- 2 cloves garlic
- 1/2 medium red onion
- 3 celery stalks
- 3 carrots
- 2 tablespoons Italian spices
- 2 tablespoons chives

### **METHOD:**

Blend all ingredients in vita-mix or other high-power blender, drizzle over your salad and enjoy!

# Creamy Bell Pepper Dressing

From the kitchen of Erin Comyns www.rawteacher.com

### **INGREDIENTS:**

- 1 large red bell pepper
- meat & water from 1 young coconut
- 1 tablespoon white onion

### **METHOD:**

Blend all ingredients until smooth.

### Diabolo Dressing

From the kitchen of Erin Comyns www.rawteacher.com

### **INGREDIENTS**:

- 1 jalapeno pepper
- 1 clove garlic
- 1/4 cup white onion
- 1 knob fresh ginger
- 1 cup water

### **METHOD:**

Blend all ingredients until smooth.

# Sweet Basil Dressing

From the kitchen of Erin Comyns www.rawteacher.com

### **INGREDIENTS:**

- 3 cups fresh basil leaves
- 1/4 cup agave
- 1 small shallot
- 1 cup coconut water

### **METHOD:**

Blend all ingredients until smooth.



# Nut-in' Like It Salad Dressing

From the kitchen of Becki Campbel www.rawfoodfirst.com

### INGREDIENTS:

- 4-5 tangerines, peeled (no need to remove seeds if you're using a high-speed blender)
- 1 rounded Tablespoon raw pecans

### **METHOD:**

Blend until creamy and smooth. Pour lavishly over your favorite cut up greens and enjoy with a spoon. Also delicious over sprouted sunflower seeds and sliced strawberries.

**Variation:** Use raw soaked almonds. This makes the recipe take longer than 2 minutes if you don't have any raw soaked almonds, but it has a very different flavor from the pecans!

### Big Tomato Salad Dressing

From the kitchen of Becki Campbell www.rawfoodfirst.com

### **INGREDIENTS:**

- 2 large tomatoes
- 2 large dates
- 1 large stalk celery

### **METHOD:**

Blend until creamy and smooth. Pour over greens and/or chopped veggies and enjoy with a spoon! You won't want to miss a drop!

### Summer Glaze

From the kitchen of Erica Ayers www.at-home-with-mama.com

### **INGREDIENTS:**

- **1** mango
- 1 large or 2 medium oranges, juiced (valencia or blood oranges are best!)

### **METHOD:**

Blend until smooth.

# Fruity Delight


From the kitchen of Erica Ayers www.at-home-with-mama.com

### **INGREDIENTS**:

- ½ mango
- 1/2 pound strawberries
- 1 stalk celery
- 1 tablespoon raw almond butter
- 1/2 pint raspberries

### **METHOD:**

Blend all ingredients except raspberries. Add raspberries and blend for a few more seconds.



### Cucumber Dill

From the kitchen of Erica Ayers www.at-home-with-mama.com

### **INGREDIENTS:**

- 1 avocado
- 1/2 cucumber peeled
- 1 green onion (optional)
- 1 tablespoon lemon juice
- 1/2 stalk celery or dash of sea salt
- small handful fresh dill (approximately 1/8 cup)
- 1 clove fresh garlic (minus the center stem optional)

### **METHOD:**

Blend all ingredients.

### Red Island

From the kitchen of Erica Ayers www.at-home-with-mama.com

### **INGREDIENTS:**

- 1 medium tomato
- 1/4 red bell pepper
- 1/4 pound strawberries (approximate you may need a few more strawberries, depending on their sweetness)
- 1 stalk celery
- ½ avocado

### **METHOD:**

Blend all ingredients.

# Cilantro Dressing

From the kitchen of Terry Palma

#### INGREDIENTS:

- 1 cup cilantro, stems and leaves
- 1/2 cup olive oil (try grapeseed or sunflower seed oil)
- 1/4 cup apple cider vinegar (try lemon juice or other vinegars)
- 4 cloves garlic
- 2 Tablespoons honey

### METHOD:

Blend all the ingredients in a blender and enjoy over salad! This is my absolute favorite all natural salad dressing taken from, "Recipes for Life", by Rhonda Malkmus of Hallelujah Acres; with permission from Becky Shields at "Get Healthy"; www.gethealthyrc.com.

# Lars´ Swedish Apple & Walnut Dressing

From the kitchen of Lars

### **INGREDIENTS:**

- 1 small to average ripe, organic winter apple (or half a large one)
- 1 ounce organic walnuts, preferably soaked for a few hours (other organic nuts/seeds could be used as a substitute)
- 1/2 ounce organic sun-dried tomatoes, soaked in water (could be substituted with 1-2 fresh tomatoes)

### **METHOD:**

Core, peel (or don't peel) and dice the apple(s). Put all ingredients, including the soaking water from the sun-dried tomatoes, together in your VitaMix or a similar blender. Blend to a creamy, not too runny consistency by adding a tiny bit of water at a time until just right. The rich, nutty and mild flavor of this dressing is enjoyable with any salad dish, or great as a dip sauce for cucumber and celery sticks!

# Fresh Fig Fantazmo

From the kitchen of Laurie Weltsch

### **INGREDIENTS**:

- 4 fresh figs
- 1Tablespoons raw almond butter
- 1-2 Tablespoons lime juice
- 1 small clove garlic
- 2 teaspoon tamari or nama shoyu

### METHOD:

Whiz it up and pour it on. Oh, so Luscious!

# Avo-Mango Delight

From the kitchen of Joseph Madala

### **INGREDIENTS:**

- 1 medium avocado
- 1 medium mango
- 1/4 cup water

### METHOD:

Blend 1/4 cup of water with medium avocado and mango. Long lasting energy and oh so tasty. Serves 2.



### Tahini Genie

### From the kitchen of Laurie Weltsch

### INGREDIENTS:

- 1 Tablespoon raw tahini
- 1/2 lemon, juiced
- 1 orange, juiced
- 1 Tablespoon nama shoyu
- pure water to thin, as needed
- few drops liquid stevia, if needed

### **METHOD:**

Place tahini in small bowl. add juices and shoyu. Stir to mix well. Add water if thinner consistency is desired. Taste and add stevia, few drops at a time if needed.

### Variations:

- 2-3 teaspoons garlic, minced
- 2-3 teaspoons fresh ginger, minced

In addition to being a great salad dressing, this is a fantastic base for a soup of fruits and greens (just thin it out a bit more).

### Wafu Salad Dressing

From the kitchen of Sonia Munteanu

### **INGREDIENTS:**

- 3 Tablespoons roasted and ground sesame seeds
- 2 Tablespoons olive oil OR mayonnaise
- 1 Tablespoons soy sauce
- 5 Tablespoons rice vinegar
- 4 Tablespoons water
- 1/4 teaspoon salt
- pinch of cayenne pepper OR finely chopped chilli pepper to tase
- 1/2 clove garlic, grated

### METHOD:

Place all ingredients in mixer and pulse till well mixed. The mayo

makes dressing more stable. Great with julienned carrot, radish, cucumber and green onion--with or without crab meat; also great on greens.

### Vancouver Island Dressing

From the kitchen of Rose Vasile www.rawrose.com

Vancouver Island Dressing can be prepared in a blender, but you'll miss out on the interesting texture the food processor gives it.

### **INGREDIENTS:**

- 3 medium carrots
- 1 tablespoon raisins
- 2 tablespoons lemon juice
- 3 cloves garlic
- 1 medium tomato
- 1/3 cup fresh parsley
- 1/3 cup fresh dill
- 1/2 teaspoon sea salt
- 2 dashes cayenne
- 1 avocado

### **METHOD:**

In a food processor, process carrots, raisins, lemon juice and garlic until carrots are small bits. Add rest of ingredients to food processor and process until creamy, but tiny bits of carrots are still visible. Store in the fridge. Vancouver Island Dressing will stay fresh for a few days.

Variation: Use 1 teaspoon Italian spices instead of the fresh dill.

# Orient Express

From the kitchen of Shelah Segal

### **INGREDIENTS:**

- 4 Tablespoons raw almond butter
- 2 oranges, juice of
- 1/2 to 1 inch piece fresh ginger root, to taste

#### METHOD:

Grate the ginger root. Whisk or stir together the almond butter and orange juice until smooth. Squeeze the grated ginger pulp, letting the juice drip into the above mixture. Stir again.

This dressing tastes great over a salad of mixed greens, baby bok choy, chopped red bell pepper, and mung bean sprouts. Tomatoes and chopped broccoli are other tasty additions, but try not to make the salad too fussy -- simple tastes best!

### French Dressing

From the kitchen of Jesse Padilla

### **INGREDIENTS:**

- 1 ½ cups water
- 1/4 cup orange juice concentrate
- 1/2 cup frozen apple juice concentrate
- 1/2 cup frozen lemon juice
- 3 Tablespoons tomato puree
- 1 teaspoon dill weed
- 1 teaspoon onion powder
- 1 teaspoon garlic powder
- 1 teaspoon paprika
- 1 ½ Tablespoons salt
- 1 1/2 Tablespoons arrow root (dissolved in 1/4 cup water)

#### METHOD:

Put all ingredients except arrowroot in a saucepan and boil. Stir in dissolved arrowroot when boiling and cook for 1 minute. Chill before serving. Keeps for several months in fridge.

# Montana Almond/Ginger Dressing

From the kitchen of Carlene Steadman www.phlightenup.com

### **INGREDIENTS:**

- 3 inch piece of peeled fresh ginger
- 3 scallions, white parts only or 1/4 teaspoon onion powder
- 4 Tablespoons raw almond butter
- 2 cloves garlic
- 1 teaspoon avocado oil or flax oil
- Celtic salt to taste or Braggs Liquid Aminos
- 2-3 cups of water

### METHOD:

In a vita mix or food processor blend the scallions, ginger and garlic until smooth. Add almond butter, oil, salt and process until blended. Slowly add the water to desired consistency, and continue blending until well blended. (For thicker dressing less water, for a thinner dressing use more water.)

Serve on Salad or Veggies. This is Yummy!

# Angel Dressing

From the kitchen of Pam Hjornevik

### INGREDIENTS:

- ½ cup oil\* (I use olive, cold pressed, organic)
- 2-4 Tablespoons water (depending on how thick you want it)
- 3 Tablespoons raw tahini (or, sesame seeds)
- 3 Tablespoons lemon juice
- 1-2 Tablespoons Tamari\*\* or Shoyu (soy sauce)
- 1 clove garlic
- 1 heaping Tablespoon raw, hulled sesame seeds
- 1 teaspoon parsley (dried)
- 1 teaspoon chives (dried)

### METHOD:

Blend first 6 ingredients in blender. Add sesame seeds, parsley, and chives and only blend to mix. I make double batches, because it goes so fast!

- \* If you are trying to cut down on oils, you can use half oil and half water.
- \*\* Tamari is preferred. It is a soy sauce made without wheat and does not have chemical additives or sugars, as do the common soy sauces on the market.

# Vinaigrette Dressing

From the kitchen of Pam Hjornevik

### INGREDIENTS:

- 1/2 cup Apple Cider Vinegar (or Lemon or Lime Juice)
- 1 2 teaspoons raw honey (or agave)
- 1/3 cup olive oil
- 1 Tablespoon herbs (possibly basil, oregano, thyme)
- 1 teaspoon salt (or dulse or soy product)
- 1 2 cloves garlic, pressed
- 1/4 cup water

### **METHOD:**

Put all ingredients in a cruet and shake and preferably give time to meld flavors before serving.



# Ginger Dressing

From the kitchen of Pam Hjornevik

### **INGREDIENTS:**

- 1 medium carrot
- 2 Tablespoon onion
- 1/3 cup oil
- **1/3 cup** water
- 1 Tablespoon honey
- 1/2 Tablespoon tamari
- 2 3 inches fresh ginger
- 2 Tablespoons Apple Cider Vinegar
- dash cayenne

### **METHOD:**

Blend and enjoy.

# Raspberry Dressing

From the kitchen of Pam Hjornevik

### **INGREDIENTS:**

- 1/3 cup olive oil
- 4 teaspoons honey
- 2 Tablespoons Apple Cider Vinegar
- 1 package raspberries
- 1 inch ginger
- 1 teaspoon tamari (or 1/2 teaspoon salt)

### **METHOD:**

Blend and enjoy.

### Shannon's Caesar

From the kitchen of Shannon Leone

This creamy, filling dressing is delicious and much healthier than the old version, and has helped keep my family and friends RAW! A tasty treat for special occasions.

### **INGREDIENTS:**

- 3/4 cup fresh squeezed lemon juice
- 1/2 cup raw, organic tahini
- 2-4 Tablespoons cold-pressed, organic flax/hemp or olive oil
   optional OR ½ mashed Avocado
- 1 large clove garlic, crushed
- 1/2 inch ginger, grated optional for added zest!
- Celtic sea salt, Nama Shoyu or olives to taste for newbies OR powdered dulse and kelp for black belt Raw Fooders

### **METHOD:**

Blend, stir or shake until mixed. Use immediately, or store in an airtight jar for 3 days. Garnish with a pinch of ground flax seeds for a 'parmesan cheese' effect if desired

Serve with a generous helping of bliss! Enjoy!

# Erika's Tahini/Orange Dressing

From the kitchen of Erika Shaw

### INGREDIENTS:

- 4 tablespoons unsalted organic raw Tahini
- 1/2 cup freshly squeezed orange juice
- 1 teaspoon garlic powder\*
- 1/3 bunch cilantro (optional)

\*Garlic powder is void of the garlic oil, which is damaging to the digestive tract

#### **METHOD:**

Put all ingredients except cilantro into the blender and blend at high speed until creamy, approximately 3 to 4 seconds. Add cilantro and pulse several times until only tiny pieces of cilantro remain visible. Unused portion of dressing will keep for two days in refrigerator. Shake container before using stored dressing.

# Tasty Tofu Salad Dressing(s)

From the kitchen of Janet Harney

### **INGREDIENTS:**

- 1 brick of soft tofu
- 2 teaspoons apple cider vinegar (or vinegar of choice)
- 1 package Hidden Valley Original dressing mix (dry)—OR substitute a variety of herbs and spices such as basil, parsley, oregano, salt and pepper)
- 1 hard boiled egg (optional) (this gives it more body)

### **METHOD:**

Mix in blender or food processor and blend until mixed and smooth. Add more vinegar to taste if you prefer a more tangy dressing. This also makes a great party dip with raw veggies.

Experiment with your favorite flavors. Use the tofu as you would mayonnaise to make Thousand Island dressing with tomato.

*Important:* Let this dressing sit in the fridge for 24 hours. Tofu is very bland, but absorbs the flavors of whatever you put it with, over time.

#### Variations:

### Tofu/Cucumber dressing:

Mix in blender or food processor one soft brick of tofu with a peeled cucumber, vinegar and spices if desired for a creamy cucumber dressing. Prepare as above.

# Tofu/Blue Cheese dressing:

Mix in blender or food processor one soft brick of tofu and blue cheese and vinegar for a creamy blue cheese dressing.

# Tomato and Avocado Dressing

From the kitchen of Vicki Fisher www.TheRawVeganNetwork.com

### **INGREDIENTS:**

- 1 whole tomato
- 1/2 whole avocado
- 1/2 -1 stalk celery
- fresh chopped herbs to taste (basil, thyme, cilantro, parsley)

### **METHOD:**

Place tomato, avocado and celery in blender until smooth. Add herbs of your choice.

# Beet Salad Dressing

From the kitchen of Vicki Fisher www.TheRawVeganNetwork.com

### **INGREDIENTS:**

- 2 cups raw beets
- juice of 1 lemon
- 1 cup hulled sunflower seeds
- 1/2 avocado
- distilled water

### **METHOD:**

Place beets, lemon juice, sunflower seeds and avocado in blender adding enough water to reach desired consistency. Note: May add sea salt to taste (optional).

### Sunflower Sour Cream Dressing

From the kitchen of Jan Jordan www.rawteacher.com/janjordan

### INGREDIENTS:

- 1 1/4 cups water
- 1 cup sunflower seeds
- 1 teaspoon celtic sea salt
- 1 teaspoon chopped onion
- 1 clove garlic
- 1/3 cup lemon juice

### METHOD:

Put all the above in blender and blend until smooth and creamy. This is great on salads, but my favorite is to just pour it over a raw fresh ripe pear! This recipe comes from a vegetarian cook book call Country Life. I changed a couple of things to make it fresher. Note: The original recipe called for 1 teaspoon onion powder and  $\frac{1}{2}$  teaspoon garlic powder.

### Sunflower Seed Dressing

From the kitchen of Jan Jordan www.rawteacher.com/janjordan

### **INGREDIENTS:**

- 1/2 cup sunflower seeds
- 1/2 cup water
- 1/4 cup freshly extracted lemon juice
- 1 medium cucumber
- 1 clove garlic
- 1/2 teaspoon celtic sea salt
- 1/4 teaspoon dried dill weed

### METHOD:

Blend all ingredients in blender until smooth and creamy. This can also be used as a savory smoothie. Enjoy!

### Creamy Dressing

From the kitchen of Jan Jordan www.rawteacher.com/janjordan

### **INGREDIENTS:**

- 1/2 cup raw cashews
- 1/2 cup freshly extracted pineapple juice
- 2 teaspoons freshly extracted lemon juice
- 1/2 teaspoon celtic sea salt

### METHOD:

Blend until smooth and creamy. This is an excellent dressing on a carrot and raisin salad. It is also good as a coleslaw dressing by adding ½ teaspoon onion powder and celery seeds.

Helpful Hint: I juice a bunch of apples and a pineapple on average ever 2-3 weeks with my Champion juicer and freeze the juice in sizes that I use the most such as ½ cup of pineapple juice in a 6 ounce mason jar for the carrot and raisin salad and coleslaw. I have a fruit dip that I freeze 5 ounce of apple juice in mason jars. I also have an electric lemon/orange juice. I juice 10-20 lemons a week. I put 1 quart in the refrigerator that I use during the week and freeze any leftovers.

# Fresh Basil Dressing

From the kitchen of Jan Jordan www.rawteacher.com/janjordan

### INGREDIENTS:

- 1 cup fresh basil
- 2 cloves garlic
- 1 Tablespoon Braggs aminos
- 1/4 cup freshly extracted lemon juice
- 1 medium avocado

### METHOD:

Blend all ingredients in blender until smooth and creamy.

### Tahini Lemon Dressing

From the kitchen of Diana Stoevelaar www.awesomerawsome.com

### **INGREDIENTS:**

- 2 Tablespoons raw tahini
- 2 Tablespoons lemon juice
- 3 Tablespoons water
- 1 Tablespoons parsley, minced
- celery powder, kelp or dulse to taste

### METHOD:

Place all ingredients, except the parsley in a mini blender and blend until smooth. Stir in the parsley and pour over a salad.

\*Note: For a thinner or thicker dressing or dip adjust the water to suite your preference.

# Skinny Mint Dressing

From the kitchen of Diana Stoevelaar www.awesomerawsome.com

### **INGREDIENTS:**

- 1 tomato, chopped
- 1/2 cup celery, chopped
- 2 tablespoons lemon juice
- 1/2 cup orange juice
- 2-4 tablespoons fresh mint, chopped or 1-2 teaspoons dried mint

### **METHOD:**

Blend all ingredients together in a blender. Serve over a vegetable salad.

Page 39

### Avocado Basil Dressing

From the kitchen of Diana Stoevelaar www.awesomerawsome.com

### **INGREDIENTS:**

- 1/2 medium avocado
- 1/4 cup water
- 4 medium fresh basil leaves
- 1 Tablespoon fresh lemon juice
- celery powder, kelp or dulse to taste

### METHOD:

Blend avocado and water until smooth. Then add basil until it adds flecks of green but is not fully blended.

### Sun-Dried Tomato Sunflower Dressing

From the kitchen of Diana Stoevelaar www.awesomerawsome.com

### INGREDIENTS:

- 2 tomatoes, chopped
- 4 sun dried tomato halves, soaked\*
- 1 celery rib, chopped
- 1 Tbsp. sunflower seed, soaked\*
- Celery, kelp or dulse to taste

#### **METHOD:**

Drain sun dried tomatoes, reserving soak water. Blend all of the ingredients, including as much tomato soak water as necessary to achieve the desired consistency. Pour over salad and serve.

**Note:** Sun dried tomato soak water is excellent in soups, blended salads, savory green smoothies and dips. You may freeze it in ice cube trays.

# Ranch Dressing

From the kitchen of Diana Stoevelaar www.awesomerawsome.com

### **INGREDIENTS:**

- 1 1/4 cup sunflower seeds
- **3** celery ribs
- 1/2 cup + 2 Tablespoons lemon juice
- 1 clove garlic, optional
- 2 Tablespoon raw tahini
- 1 teaspoon Celtic sea salt, optional
- 1/2 teaspoon onion powder
- 13/4 cup purified water
- 3/4 teaspoon basil
- 1/2 teaspoon oregano
- 1/2 teaspoon thyme
- kelp, dulse and/or celery powder to taste

### **METHOD:**

Presoak sunflower seeds for at least 6 hours. Blend the first eight ingredients until smooth. Add the basil, oregano and thyme and favorite seasonings to taste into the blender and blend on low speed for five seconds. Pour the dressing into the grated vegetables and toss to coat. Serve.

# Orange-Almond\* Dressing

From the kitchen of Diana Stoevelaar www.awesomerawsome.com

### INGREDIENTS:

- 1/2 cup orange juice, for dressing
- 17 soaked almonds, for dressing
- 7 soaked almonds for garnish

### **METHOD:**

Blend the orange juice and 17 almonds together for a dressing.

# I Can't Believe It's Not Dressing

From the kitchen of Deborah Carraro www.smoothiesforhealth.com

### INGREDIENTS:

- 1 tablespoon raw almond butter
- juice of 1/4 lemon
- 1/4 to 1/2 cup water
- handful cilantro or other favorite herb
- 1-2 Tablespoons apple cider vinegar
- handful cherry tomatoes

### METHOD:

Add almond butter, lemon, apple cider vinegar and water into highspeed blender. Blend until smooth and creamy. Add herbs and cherry tomatoes. Pulse until desired consistency is reached. Add more water if required.

### Raspberry Vin-RAW-grette

From the kitchen of Deborah Carraro www.smoothiesforhealth.com

### **INGREDIENTS:**

- 1 handful raspberries
- juice of 2 oranges
- 1 Tablespoon honey or 1 medjool date

#### METHOD:

Blend all ingredients until mixed. *Note:* You can substitute strawberries if you prefer. If you like more tartness - substitute lemon or lime juice for the oranges.

### **Recommended Resources**

Did you enjoy the content of this e-book? Make sure you check out the following resources for more support and information ☐ Green For Life Program — Overcome cravings, deficiencies, dental problems and achieve your ideal weight with the power of greens. Includes a coaching "cleanse" program via Internet. Available at www.GreenForLifeProgram.com □ How To Make A Living In The Natural Health Movement — A course limited to 75 students. The complete system for creating passive income doing what you love. Available at www.FredericPatenaude.com/makealiving.html □ Raw Health Starter Kit — Over \$500 worth of products bundled into one, low-priced starter kit. You can get started on the rawfood diet and learn how to use it for boundless energy, detox, rejuvenation, or achieving your ideal weight. Available at www.FredericPatenaude.com/starterkit.html ☐ Instant Raw Sensations — The easiest, simplest, most delicious rawfood recipes ever. Ready in 5-10 minutes with ingredients that are easy to find. Also included in the starter kit but available separately at www.FredericPatenaude.com/instantraw.html □ 21 Best Detox Diets — NEW! — Learn how to reap the powerful benefits of including a cleanse in your health routine with the 21 best detox programs. <a href="http://www.BestDetoxDiets.com">http://www.BestDetoxDiets.com</a>

■ Waking Up to More Energy — NEW! — Learn new research that shows how you can sleep 2 or 3 hours less and have more energy.

http://www.fredericpatenaude.com/LessSleepMoreEnergy.html